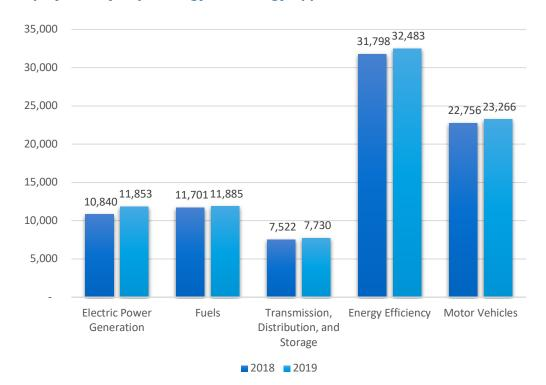
Utah

ENERGY AND EMPLOYMENT — 2020

Overview

Utah has an average concentration of energy employment, with 31,468 Traditional Energy workers statewide (representing 0.9 percent of all U.S. Traditional Energy jobs). Of these Traditional Energy workers, 11,853 are in Electric Power Generation, 11,885 are in Fuels, and 7,730 are in Transmission, Distribution, and Storage. The Traditional Energy sector in Utah is 2.1 percent of total state employment (compared to 2.3 percent of national employment). Utah has an additional 32,483 jobs in Energy Efficiency (1.4 percent of all U.S. Energy Efficiency jobs) and 23,266 jobs in Motor Vehicles (0.9 percent of all U.S. Motor Vehicle jobs).

Figure UT-1.
Employment by Major Energy Technology Application



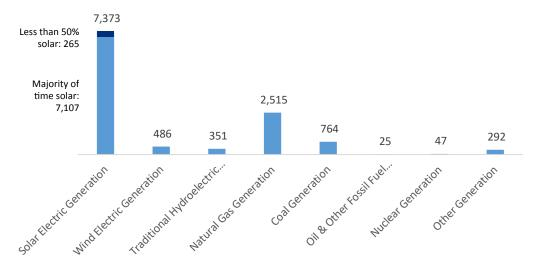
Overall, Traditional Energy jobs grew by 4.7 percent since the 2019 report, increasing by 1,405 jobs over the period. Energy Efficiency jobs added 685 jobs (2.2 percent) and motor vehicles added 510 jobs (2.2 percent).

Breakdown by Technology Applications

ELECTRIC POWER GENERATION

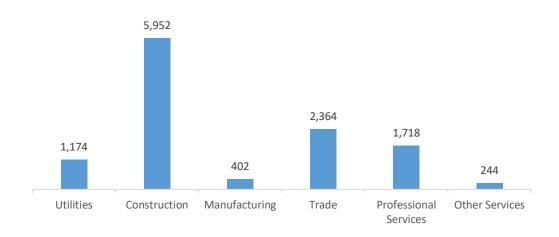
Electric Power Generation employs 11,853 workers in Utah, 1.3 percent of the national total and adding 1,013 jobs over the past year (9.3 percent). Solar makes up the largest segment of employment related to Electric Power Generation, with 7,373 jobs (up 15.2 percent), followed by traditional fossil fuel generation at 3,304 jobs (down -3.0 percent).

Figure UT-2.
Electric Power Generation Employment by Detailed Technology Application



Construction is the largest industry sector in Electric Power Generation, with 50.2 percent of jobs. Wholesale trade is next with 19.9 percent.

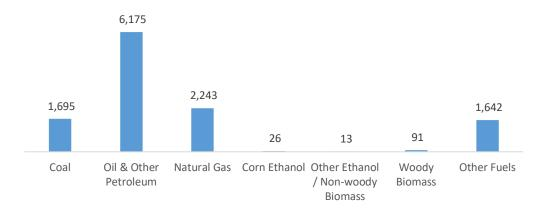
Figure UT-3.
Electric Power Generation by Industry Sector



FUELS

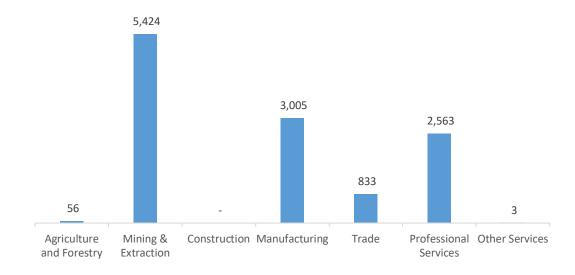
Fuels employs 11,885 workers in Utah, 1.0 percent of the national total, up 1.6 percent over the past year. Petroleum and other fossil fuels makes up the largest segment of employment related to Fuels.

Figure UT-4.
Fuels Employment by Detailed Technology Application



Mining and extraction jobs represent 45.6 percent of Fuels jobs in Utah.

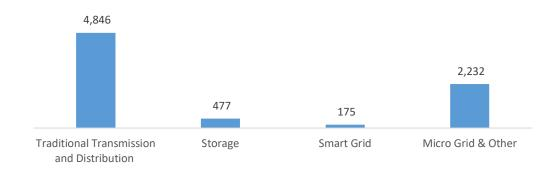
Figure UT-5.
Fuels Employment by Industry Sector



TRANSMISSION, DISTRIBUTION AND STORAGE

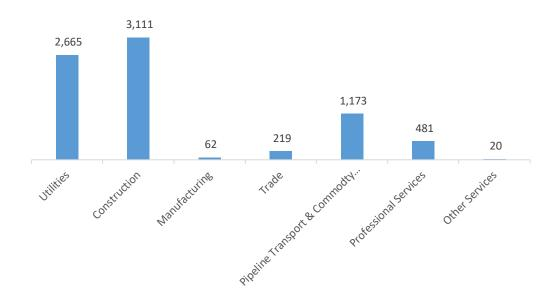
Transmission, Distribution, and Storage employs 7,730 workers in Utah, 0.6 percent of the national total, up 2.8 percent or 208 jobs since the 2018 report.

Figure UT-6.
Transmission, Distribution and Storage Employment by Detailed Technology



Construction is responsible for the largest percentage of Transmission, Distribution, and Storage jobs in Utah, with 40.2 percent of such jobs statewide.

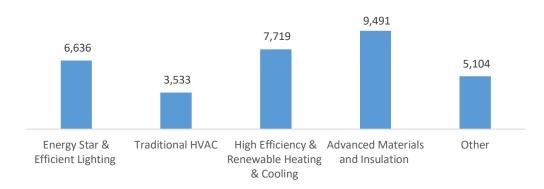
Figure UT-7.
Transmission, Distribution and Storage Employment by Industry Sector



ENERGY EFFICIENCY

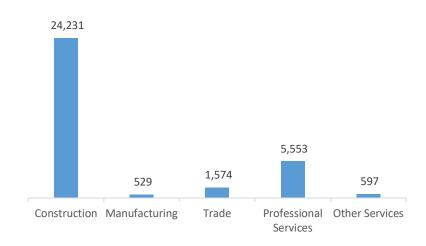
The 32,483 Energy Efficiency jobs in Utah represent 1.4 percent of all U.S. Energy Efficiency jobs, adding 685 jobs (2.2 percent) since last year. The largest number of these employees work in (advanced materials and insulation firms, followed by high efficiency HVAC and renewable heating and cooling.

Figure UT-8.
Energy Efficiency Employment by Detailed Technology Application



Energy Efficiency employment is primarily found in the construction industry.

Figure UT-9.
Energy Efficiency Employment by Industry Sector

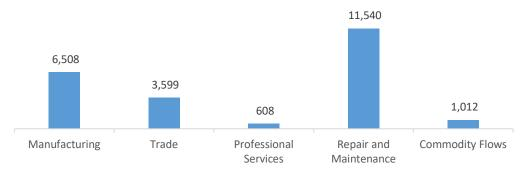


MOTOR VEHICLES

Motor Vehicle employment accounts for 23,266 jobs in Utah, up 510 jobs over the past year (2.2 percent). The industry sector that accounts for the largest fraction of Motor Vehicle jobs is repair and maintenance.

Figure UT-10.

Motor Vehicle Employment by Industry Sector



Workforce Characteristics

EMPLOYER GROWTH

Employers in Utah are more optimistic to their peers across the country in regards to their job growth over the next year in Traditional Energy (6.8 percent versus 3.2 percent nationally). Energy Efficiency employers expect to add 1,877 jobs in Energy Efficiency (5.8 percent) and Motor Vehicles employers expect to add 959 jobs (4.1 percent) over the next year.

Table UT-1 Projected Growth by Major Technology Application.

Technology	State Projected Growth Next 12 Months (percent)	U.S. Projected Growth Next 12 Months (percent)
Electric Power Generation	7.1	4.8
Electric Power Transmission, Distribution, and Storage	3.3	3.5
Energy Efficiency	5.8	3.0
Fuels	8.9	1.7
Motor Vehicles	4.1	3.1

HIRING DIFFICULTY

Over the last year, 46.4 percent of energy-related employers in Utah hired new employees. These employers reported the greatest overall difficulty in hiring workers for jobs in Motor Vehicles.

Table UT-2
Hiring Difficulty by Major Technology Application.

Technology	Very Difficult (percent)	Somewhat Difficult (percent)	Not at All Difficult (percent)
Electric Power Generation	16.8	68.6	14.5
Electric Power Transmission, Distribution, and Storage	17.3	69.3	13.3
Energy Efficiency	28.6	47.6	23.8
Fuels	30.8	46.5	22.6
Motor Vehicles	32.3	57.4	10.2

Employers in Utah gave the following as the top three reasons for their reported difficulty:

- 1. Lack of experience, training, or technical skills
- 2. Competition/small applicant pool
- 3. Difficulty finding industry-specific knowledge, skills, and interest

Employers reported the following as the three most difficult occupations to hire for:

- 1. Electrician/construction workers \$24.69 median hourly wage
- 2. Sales, marketing, or customer service \$32.48 median hourly wage
- 3. Technician or mechanical support \$21.82 median hourly wage